## How to Draw Everything for Beginners: A Comprehensive Guide to Capturing the World Around You

#### : The Art of Drawing for All

Drawing, the visual language of expression, transcends boundaries of skill and experience. Whether you're a budding artist or an aspiring doodler, this comprehensive guide will guide you through the fundamentals of drawing, empowering you to capture the world around you with pen and paper.



How to Draw Everything for Beginners: Learn to Draw Cute and Easy Stuff Like Flowers, Dinosaurs, Vehicles, Animals, and More! by Keep 'em Busy Books Animals = 5 out of 5Language : English File size : 3621 KB Lending : Enabled



#### **Chapter 1: The Drawing Essentials**

Embarking on your drawing journey, let's explore the essential tools and techniques that will become your artistic companions.

#### **Choosing the Right Pencil**

The choice of pencil varies with the desired effect. For beginners, softer pencils (2B-6B) are recommended, allowing for a smooth, darker stroke. Use harder pencils (H-4H) for lighter lines and details.

#### **Drawing Paper: Your Canvas**

The surface you draw on influences the outcome. Choose smooth paper for graphite pencils, while textured paper suits charcoal and pastels. Experiment with different papers to find your preference.

#### **Basic Strokes and Lines**

Mastering basic strokes forms the foundation of drawing. Practice straight lines, curves, ovals, and cross-hatching to develop control and accuracy. Remember, it's a gradual process, so don't be discouraged by early imperfections.

#### **Chapter 2: Capturing Form and Perspective**

Let's move beyond lines and venture into the three-dimensional world of form and perspective, bringing depth and realism to your drawings.

#### **Understanding Shape and Form**

Identify the basic shapes (circle, square, triangle) within objects. Break down complex forms into simpler ones, making the drawing process less daunting.

#### **Perspective: Creating Depth**

Perspective creates the illusion of depth in drawings. Use techniques like one-point perspective (lines converge at a single point) and two-point perspective (lines converge at two points) to add realism.

#### **Chapter 3: Drawing Different Subjects**

With the fundamentals mastered, let's explore the vast world of drawing subjects, from everyday objects to living creatures.

#### **Drawing Landscapes**

Capture the beauty of nature by drawing landscapes. Start with simple compositions, focusing on the horizon line and basic shapes. Gradually introduce details and textures to bring the scene to life.

#### **Drawing Portraits**

Drawing portraits requires a keen observation of facial features and expressions. Study proportions, use shading for depth, and pay attention to lighting effects to create realistic portraits.

#### **Drawing Animals**

Capturing the movement and grace of animals is a delight. Study animal anatomy, observe their poses and gestures, and use quick, fluid lines to convey their essence.

#### **Chapter 4: Exploring Drawing Styles and Techniques**

Discover the diverse world of drawing styles and techniques that add character and uniqueness to your artworks.

#### **Graphite Pencil Drawing**

Master the versatility of graphite pencils, varying pressure and strokes to create a wide range of tones and textures. Use blending stumps and erasers to enhance effects.

#### **Charcoal Drawing**

Embrace the smudgy, expressive nature of charcoal. Use different grades of charcoal and techniques like smudging and rubbing to create atmospheric and dramatic drawings.


#### Ink Drawing

Explore the precision and permanence of ink drawing. Use pens, brushes, and various techniques (cross-hatching, stippling) to achieve intricate lines and details.

#### : Unleashing Your Creative Potential

Drawing is a journey of self-discovery and artistic growth. Embrace the process, experiment with different styles and techniques, and let your imagination soar. With dedication and practice, you will unlock the power to capture the world around you, one stroke at a time.


Remember, the beauty of drawing lies not only in the final product but also in the journey itself. Enjoy the process, learn from your experiences, and never stop exploring the limitless possibilities of this timeless art form.



How to Draw Everything for Beginners: Learn to Draw Cute and Easy Stuff Like Flowers, Dinosaurs, Vehicles, Animals, and More! by Keep 'em Busy Books


★ ★ ★ ★ 5 out of 5
Language : English
File size : 3621 KB
Lending : Enabled





### A Delightful Blend of Love and Laughter: Exploring Short Stories with Romance and Comedy

In the realm of literature, where imagination reigns supreme, there exists a captivating subgenre that weaves together the threads of romance and comedy, creating a tapestry of...



# Detective Warren: A Gripping Tale of Suspense and Intrigue

Step into the enigmatic world of Detective Warren, a seasoned investigator whose reputation for brilliance and tenacity precedes him. With an unmatched ability to dissect...